

IN BRUSSELS, CITY AND CAPITAL REGION









19 communes, 161 km²



1.163.486

2014, + 21,3 %





540.440

ménages (2014), dont la moitié





augmente d'1/3 lors





Het wegverkeer telt 3,80

miljard voertuigen km/jaar

2013, + 3 %



365 miljoen bus-, tram- of metroritten (MIVB)

2014, + 114 %



260 fietsers per spitsuur (gemiddeld)

2014 , + 420 %



690.000 emplois en 2013

+ 2 % par rapport à 2009



Un secteur tertiaire (bureaux, services...) (92,8 % des emplois



Un taux de chômage élevé :

18,5 % de la population bruxelloise disponible sur le marché du travail (2014)



Et des habitants moins riches que la moyenne des Bruxellois est

moins élevé que le revenu



Source:

INTERNATIONAL CENTRE AT THE HEART OF THE EUROPEAN UNION

















Benelux

















VISION



Establishment: march 1989 – To assure a role of **operator of the sustainable city** and to be the reference for all questions relating to the environment





OUR FIELDS OF ACTIVITY




























OUR STRUCTURE

Div. Information, General Coordination, Circular Economy and Sustainable City Div. Permits and partnerships General Management Div. HR and Finance Parks and gardens Div. Div. Facilities and Real Estate Div. Quality of the environment and nature management Div. Energy, Air, Climate and Sustainable Buildings Inspectorate and Polluted Soils Div.











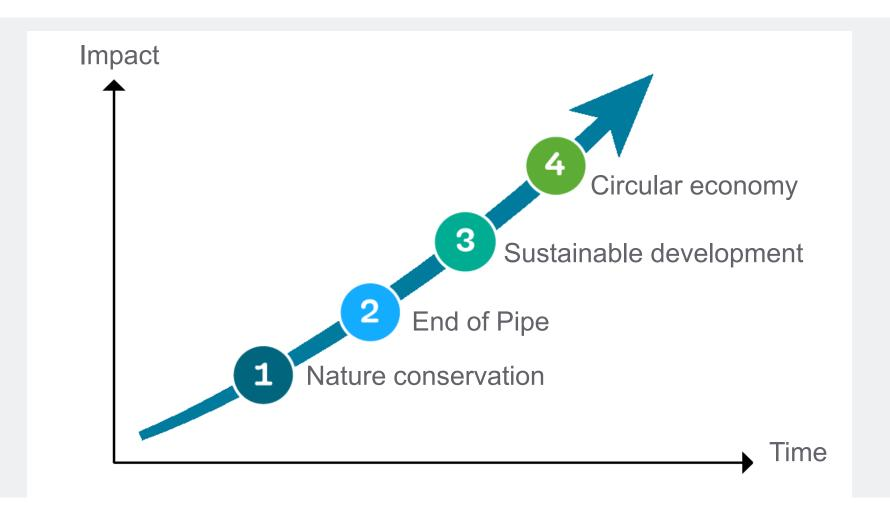




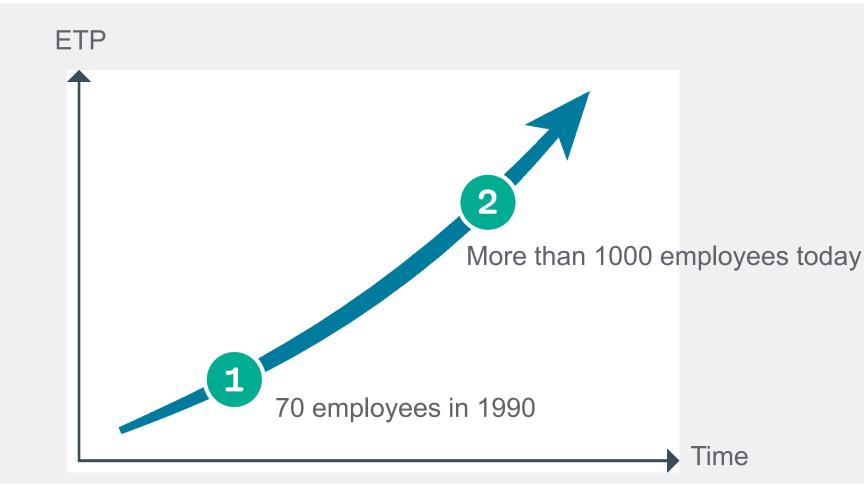


















Our three essential values are:

- 1) environmental commitment
- 2) respect for employees and service recipients
- 3) professionalism (reliability, efficiency, credibility)




AN OPEN ADMINISTRATION, INTEGRATED IN THE CITY








AN OPEN ADMINISTRATION, INTEGRATED IN THE CITY









TOGETHER WITH OUR PARTNERS

Institutions













International networks







perspective

brussels 🌄





















































inter-environnement bruxelles







Companies



